

Solder tails face up in the tray

2

2

G

F

E

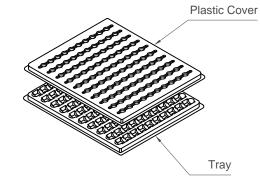
D

С


В

A

1



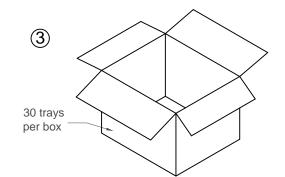


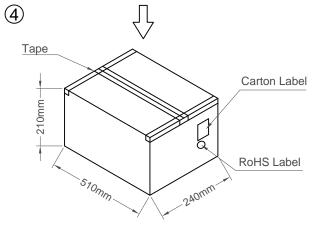


3

4

Products P/N	PCS/Tray	Trays/Carton	PCS/Carton	
USB1075	100	30	3000	





Part Number			Product Description								
USB107	75		USB 3.0 Receptacle, Type A, Through Hole,								
Drawing D	Date		Horizontal, 9 Pin, Top Mount, with Kinked Shell Stakes								
16th Ma	y 2011		Honzoniai, 9 Pin, Top Mount, with Kinked Shell Stakes								
By	CC	Tolerances (Except as Not		Units:	This drawing is confidential						
Detail	USB1075 E PCN	Length X.X ± 0.40	Angle X.X° ± 2°	Metric (mm)	ROHS	2011/65/EU	GCT).	w	www.gct.co		
Revision	E2	X.XX ± 0.25	X.XX° ± 1°	$\blacksquare$				Not to Scale	Drawn By	Sheet No.	
Date	28/04/21	X.XXX ± 0.05	X.XXX° ± 0.5°	3rd Angle Projection	Deca-BDE 🗸	consent. E & OE	ent. E & OE		AJO	2/2	
5			6			7			8		